

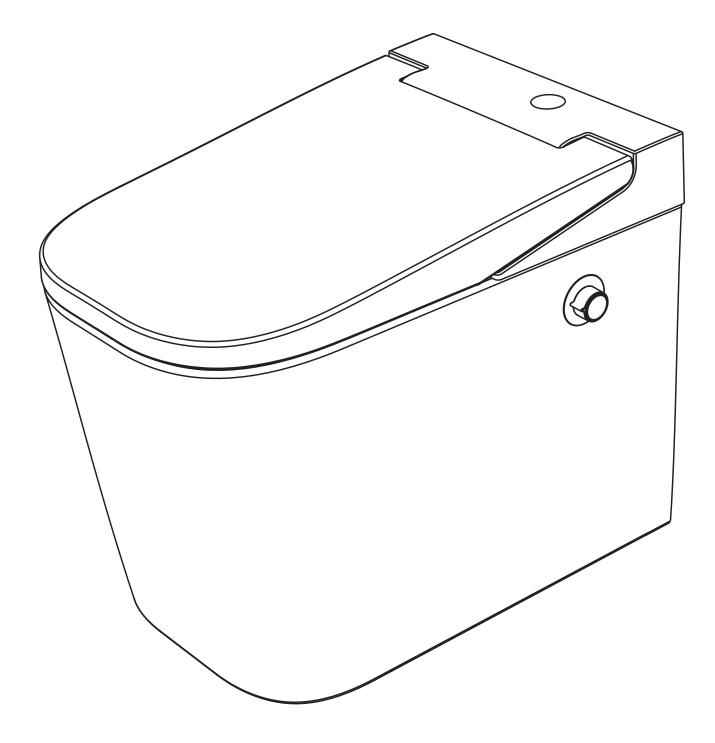


OptimFlush

SATOFSHFS2

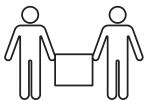
Floor-standing Rimless Toilet

INSTALLATION INSTRUCTIONS





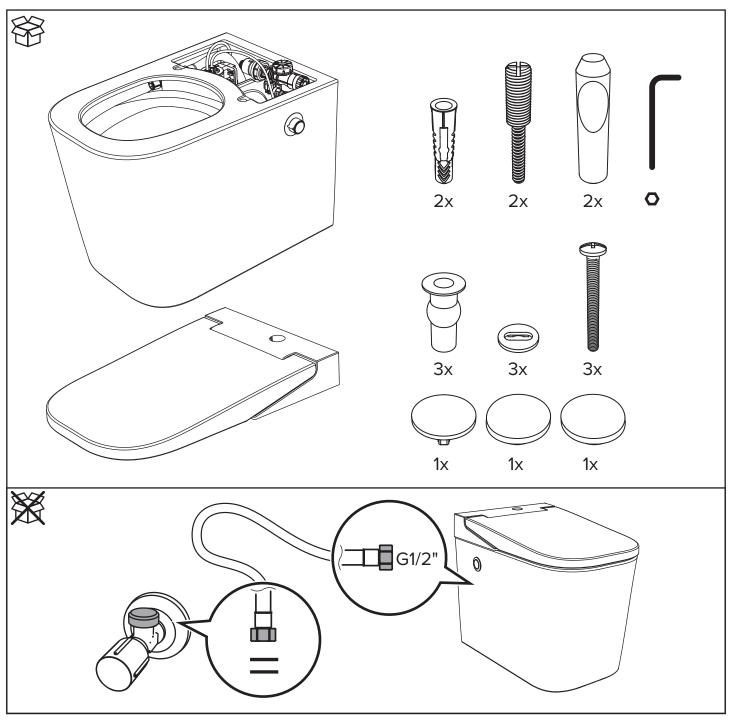
TO ENSURE THIS PRODUCT IS INSTALLED PROPERLY, PLEASE READ THESE INSTRUCTIONS CAREFULLY BEFORE YOU BEGIN.

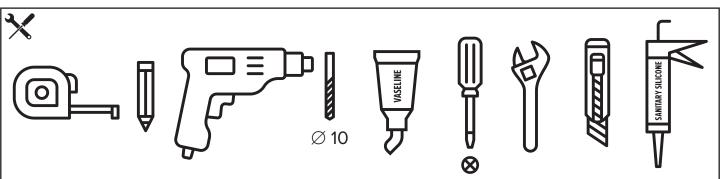


PRODUCT IS FRAGILE. TO AVOID BREAKAGE AND POSSIBLE INJURY HANDLE WITH CARE!

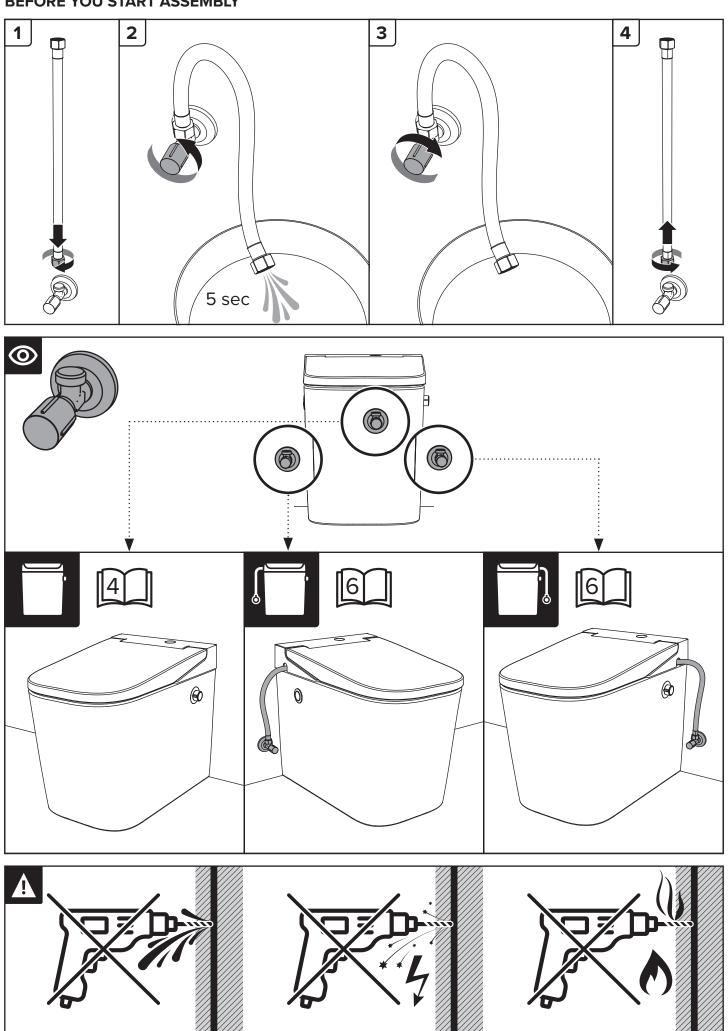


CERTAIN
INSTALLATIONS
MAY REQUIRE
PROFESSIONAL
HELP





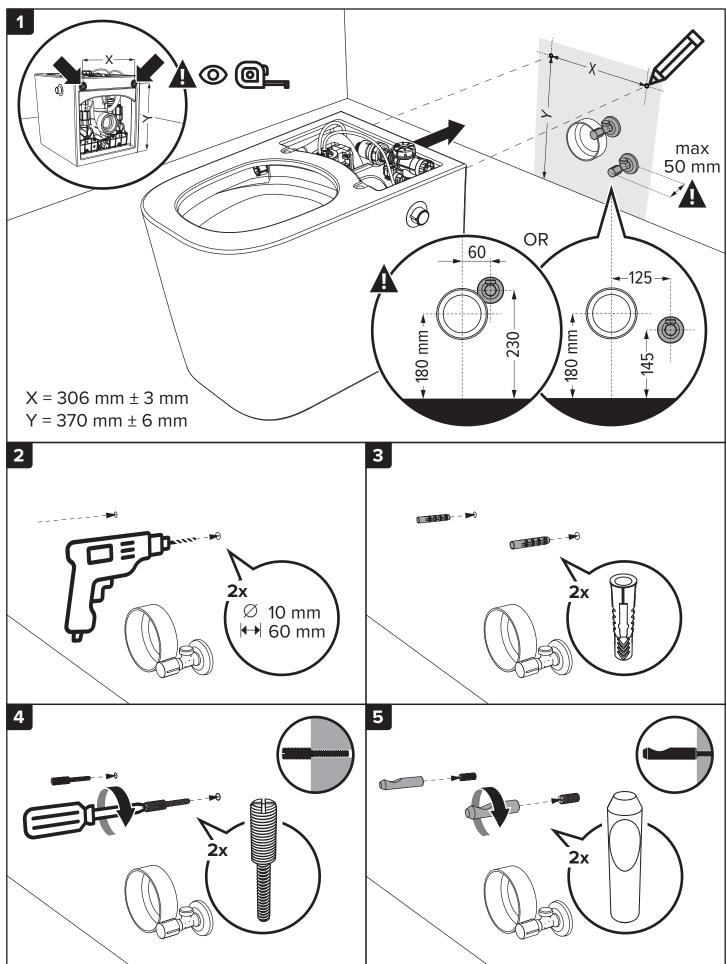
BEFORE YOU START ASSEMBLY

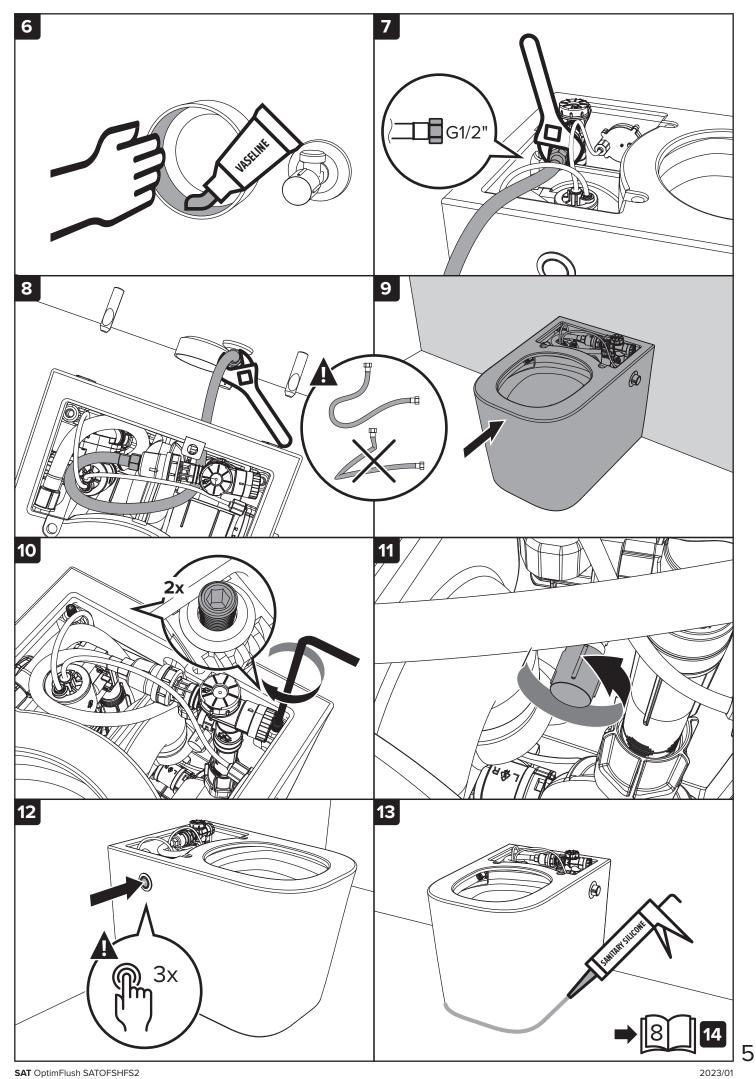


TOILET INSTALLATION

NOTE: Mounting surface must be clean and level before toilet is installed! To avoid installation issue, please locate the wall mounting holes with the real ceramic hole, so they will be align with each other when lock.



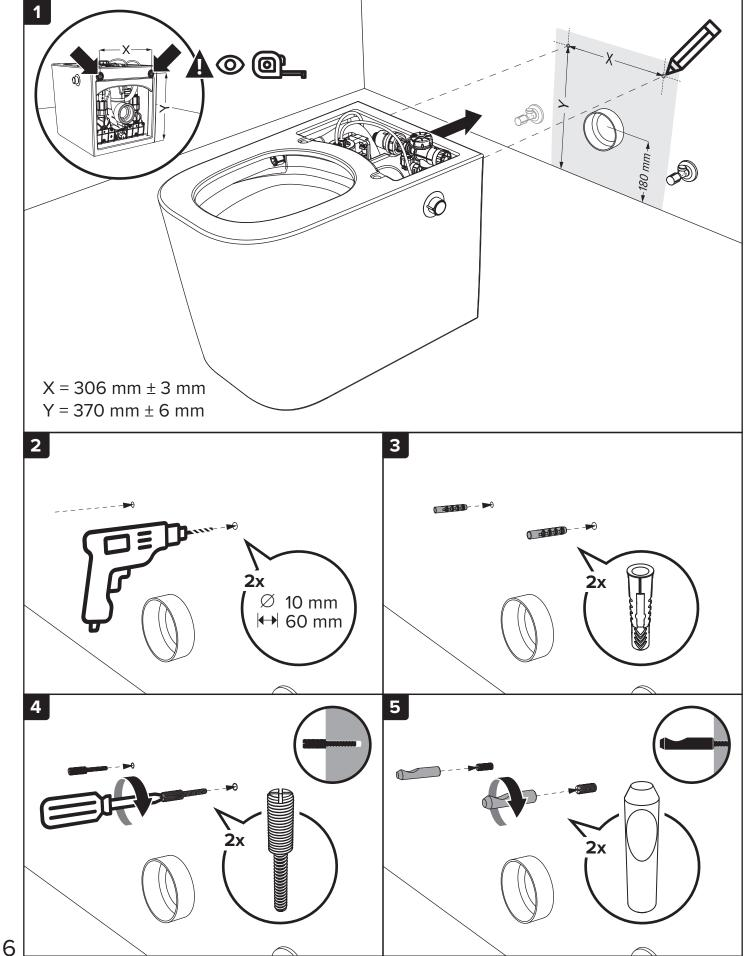


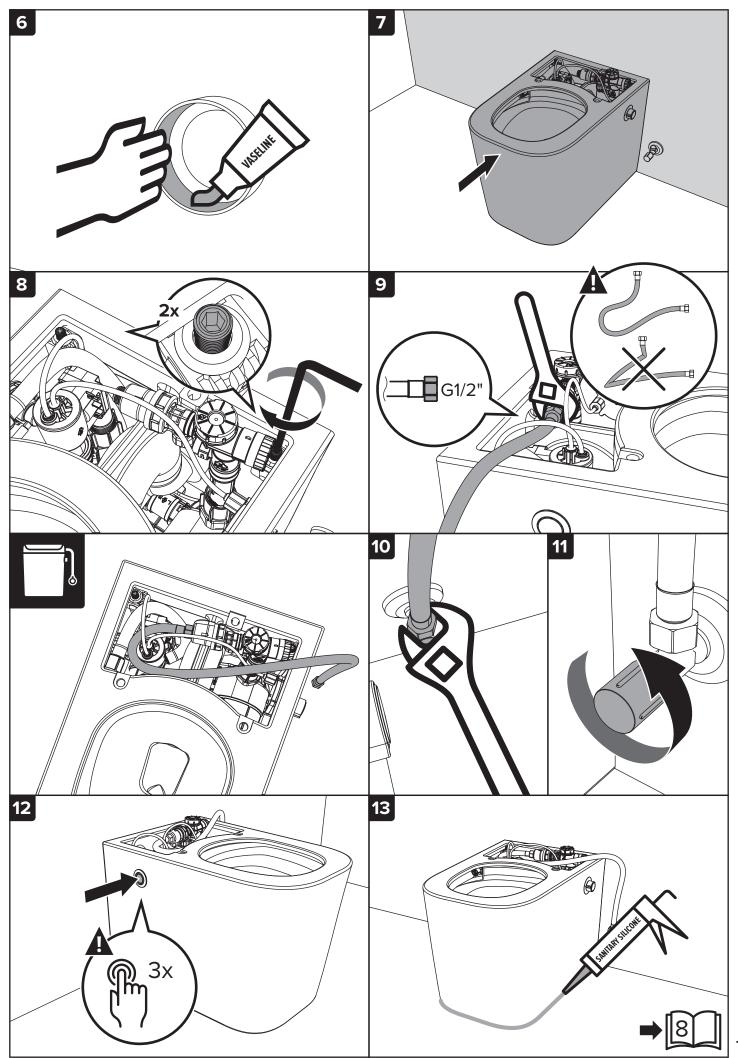


TOILET INSTALLATION

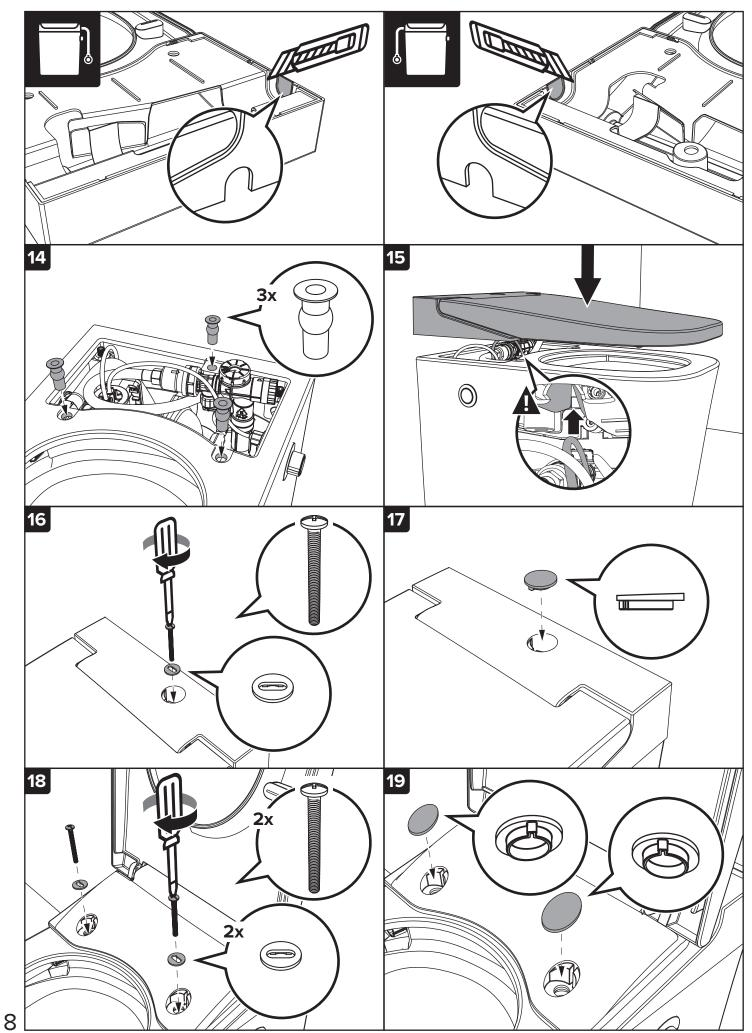
NOTE: Mounting surface must be clean and level before toilet is installed! To avoid installation issue, please locate the wall mounting holes with the real ceramic hole, so they will be align with each other when lock.



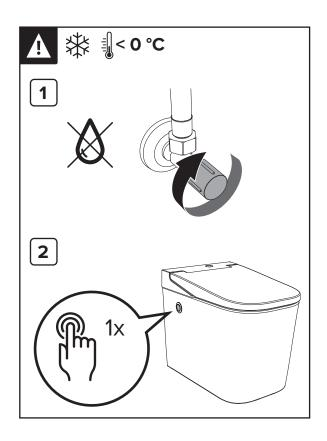




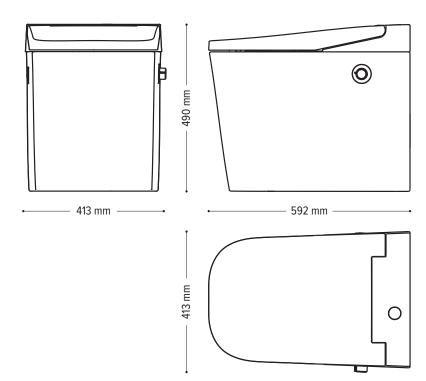
COVER / SEAT INSTALLATION



SAT OptimFlush SATOFSHFS2

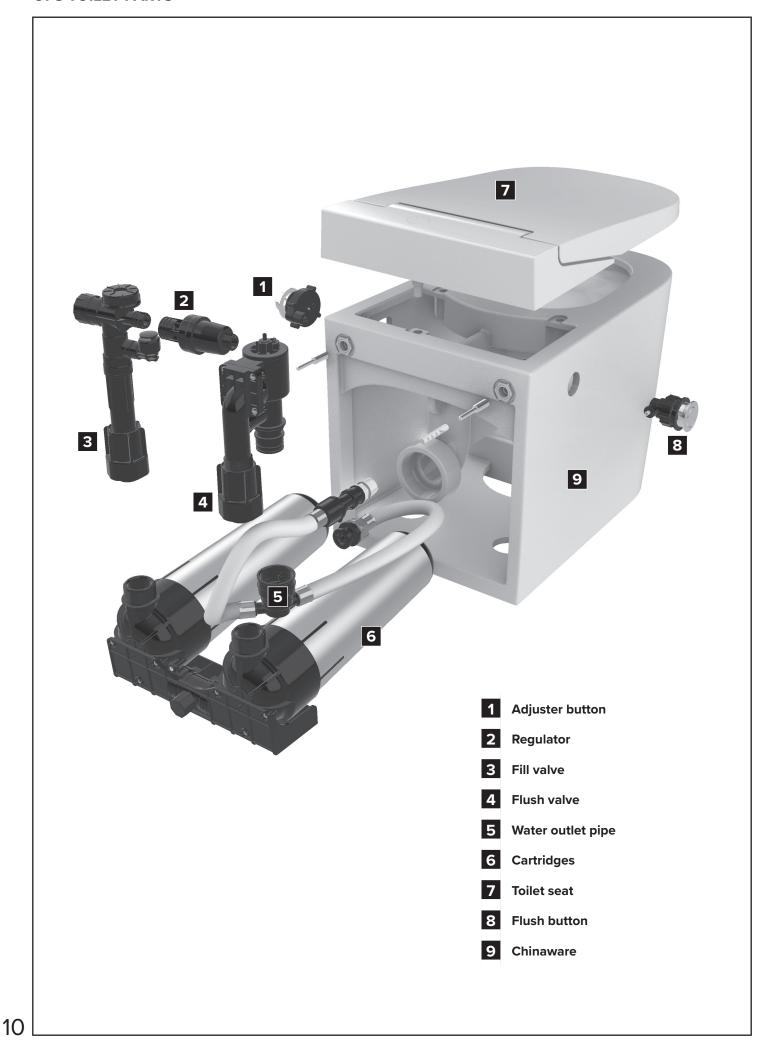


DIMENSIONS



TROUBLESHOOTING GUIDE

	Problem	Possible Cause	Corrective Action
1	Toilet flushing fail	Toilet angle valve not open.	Open the angle valve completely.
		The button fail to work.	Replace button.
		The Regulator filter blocked.	Disassembly the regulator to clean filter and keep press the button 4 minutes to refill air into cartridges.
2	Toilet flushing is weak or water seal is abnormal	Water pressure too low.	Working pressure not less than 20 PSI.
		The Regulator filter blocked.	Disassembly the regulator to clean filter and keep press the button 4 minutes to refill air into cartridges.
		Dirty water causes the fill valve core blocked and limited flow rate.	Replace fill valve.
3	Toilet leaking	Dirty water causes the flush valve core seal damage and not close as normal.	Replace flush valve core.
		Dirty water causes hydraulic button fail to close.	Replace hydraulic button.
4	Toilet leakage	Dirty water cause regulator damage and leaking.	Replace regulator.
		Dirty water causes fill valve damage and leaking.	Replace fill valve.
		The water supply hose not lock well.	Lock water supply hose tight enough.
		Hose washer damaged or lost.	Replace washer.
5	Toilet seat fail in slow down	The damper fail.	Replace seat.
6	Non-standard behavior of the toilet during filling	Incorrect flush volume setting. The flush valve failed.	Set a higher flush volume. Valve cap replacement.



REPAIR PARTS LIST

No	Part Name	Part Number	Usage
1	Adjuster button	NDSATOFSHFS2AB	1
2	Regulator	999910060150	1
3	Fill valve	112070031020	1
4	Flush valve deck & core	112070031023 NDSATOFSHFS2FV	1
5	Water outlet pipe	NDSATOFSHFS2OP	1
6	Cartridges	NDSATOFSHFS2CA	1
7	Toilet seat	NDSATOFSHFS2SE	1
8	Hydraulic flush button	112070031021	1
9	Chinaware - ceramic toilet	NDSATOFSHFS2WC	1



Declaration of Performance

DoP-997-01

1. Article number:

SATOFSHFS2

2. Product designation:

Free standing pedestal WC pan with accumulation flushing

system Optim Flush Hybrid

3. Intended purpose:

Personal hygiene (PH)

4. Manufacturer name's and adress:

Swiss Aqua Technologies CZ, s.r.o.

Skorkovská 1310 Praha 9 Czech republic

tel.: +420 737 260 190 e-mail: info@swatec.ch web: swatec.ch

5. Importer's name and adress:

N.A.

6. Review of the confirmation of performance:

System 4

7. Harmonized standard:

EN 997:2012

8. Declared performance:

Key features	Performance	Harmonized standard
Capacity of flushing water (CF)	Satisfies	
Backflow prevention (BP)	Satisfies	
Cleanability (CA)	Satisfies	
Load resistance (LR)	Satisfies	EN 997:2012
Water leaktightness (WL)	Satisfies	
Valve reliability (VR)	Satisfies	
Durability (DA)	Satisfies	

9. The performance of the product is consistent with the product description and with the table shown. This Declaration was issued under the responsibility of the manufacturer identified above.

Signed in the manufacturer's name by:

In Prague 30. 10. 2020

Swiss Aqua Technologies CZ s.r.o. Skorkovská 1919 1928 66 Praha 9 - Kyje IČ : 08028834, DJE : 0208028834



Swiss Aqua Technologies CZ s.r.o. Skorkovská 1310, Praha 9, Czech Republic

> 20 DoP-997-01 SATOFSHFS2 PH EN 997:2012 – CL2

DoP-977-01 (EN)

SAT® is registered trademark of



PROTECTED

PATENT

OptimFlush Toilet is patented by Swiss Aqua Technologies AG.

Swiss Aqua Technologies AG Gewerbestrasse 9, 6330 Cham, Switzerland www.swatec.ch